City of Detroit Right of Way Permit Applications

- 1. Sign up
- 2. Sign in
- 3. Navigate to Right of Way Permit application
- 4. Fill out form
- 5. Track applications
- 6. Allow others to track the application

Questions? Contact: RoWPermitSupport@detroitmi.gov



1. Sign Up

Open this link in a web browser: https://detroitmi.viewpointcloud.com/



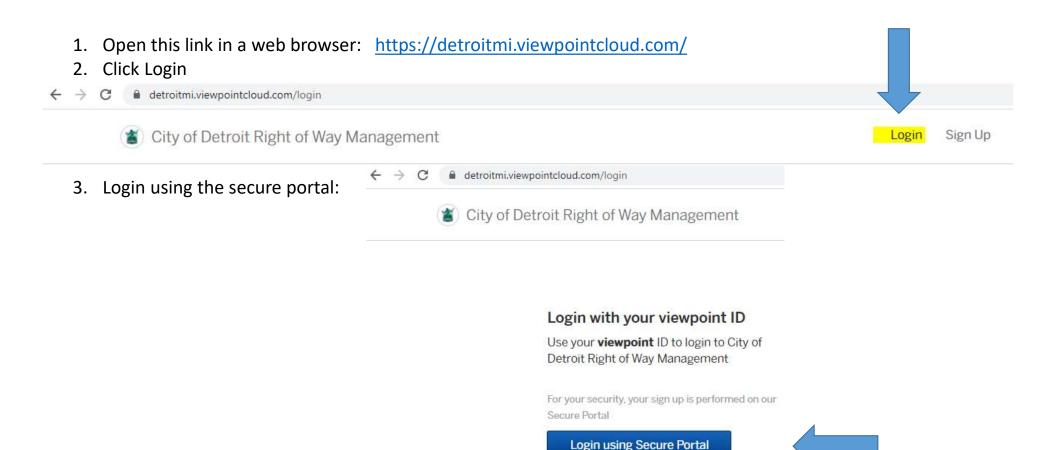
Click Sign up:

Tity of Detroit Right of Way Management

- Sign up using the secure portal:
 - Create a viewpoint ID Register once, login to any viewpoint community. For your security, your sign up is performed on our Secure Fortal Sign up using Secure Portal



2. Sign In



3. Navigate to Right of Way Permit Application

One-click Method:

Start typing, then select "Right of way" from search box



Scroll Around Method:

 Click "Explore" at the bottom of the page

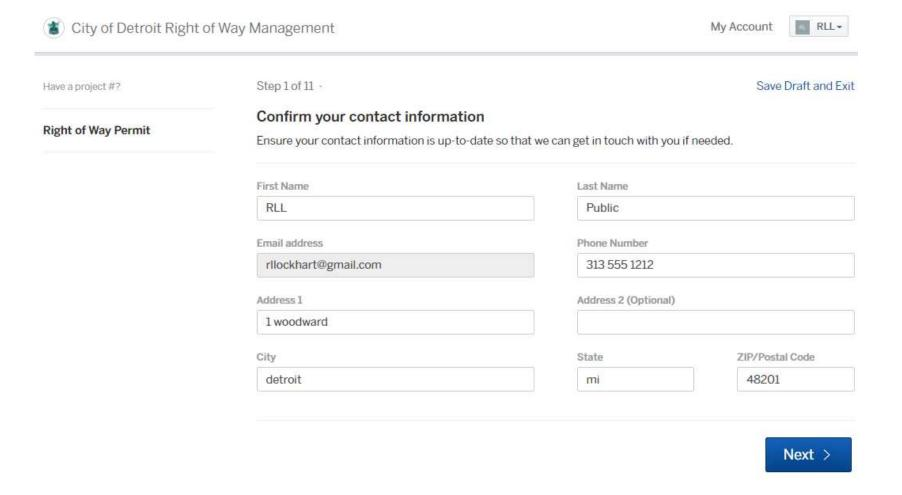
Department of Public Works
Right of Way Permit, Petition + 1 more

Explore

• Then select Right of Way Permit

Now Apply Online: Department of Public Works / Right of Way Permit Apply Online

4. Fill out form:



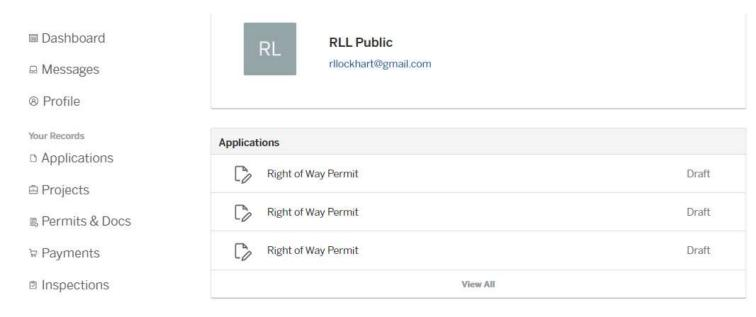
5. Track Applications and Permits

Click My Account



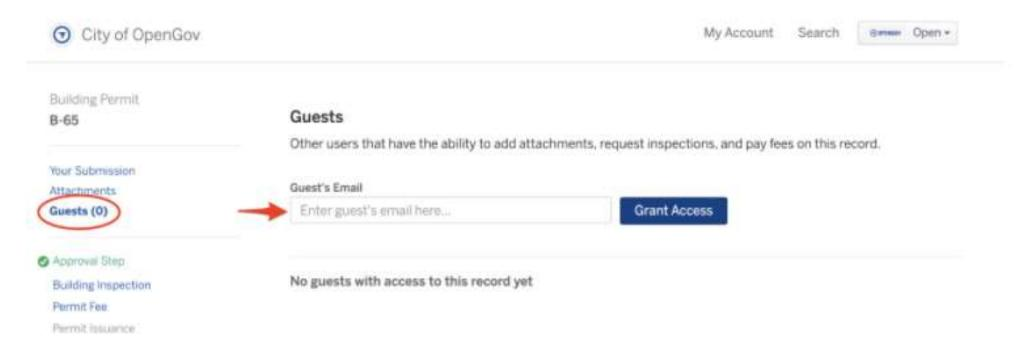


Track applications and permits



6. Allow Others to Track Application

 After the application is complete, add other team members responsible for this application:



Questions?

Contact: <u>RoWPermitSupport@detroitmi.gov</u>

